

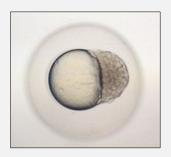
# Automated Morphology Assessments for Improved Larval Zebrafish Screening

Morgan Lowery
Bridgett Hill, Stephanie Padilla

Disclaimer: The views expressed in this presentation are those of the authors and do not necessarily reflect the views or policies of the U.S. EPA.



## **Integrating Automated Morphology**




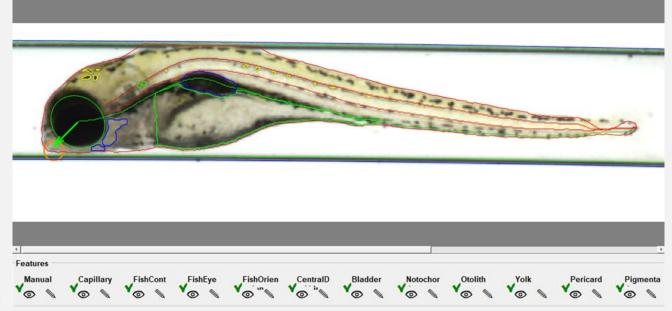
Embryos are plated, and treated

Embryos removed from treatment

Behavior assessment

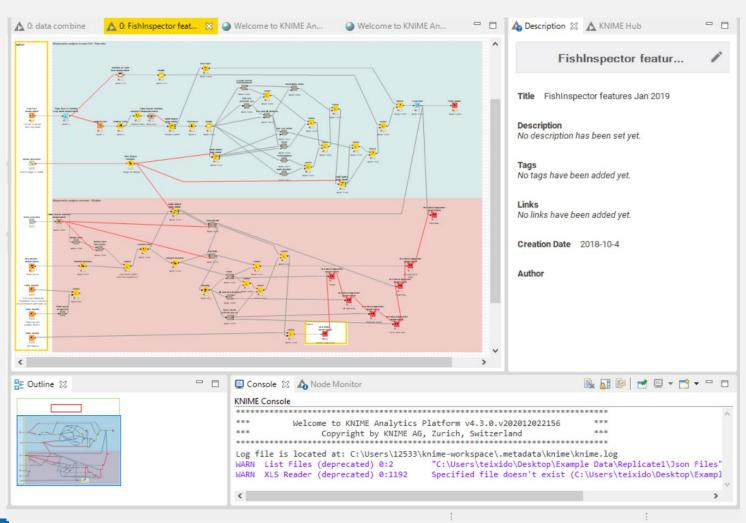
Visual Morphological assessment







## **Integrating Automated Morphology**



### Summary:

#### **VAST Biolmager**

-provides detailed images

#### **FishInspector**

-detects and measures features

#### KNIME

-organizes and analyzes extensive morphological data for each individual larva